

St. Pete-Clearwater International

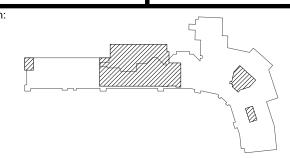
ST. PETE - CLEARWATER INTERNATIONAL AIRPORT

Michael Baker

INTERNATIONAL MICHAEL BAKER INTERNATIONAL, INC

TAMPA, FL 33624





ISSUED FOR BIDDING

KEVISIONS				
escription	Date	Ву		
ADDENDUM #1		SB		
Drawn by:	Checked by:			
	escription 1	escription Date 1 10.15.15		

TERMINAL AREA IMPROVEMENTS PHASE III **GATES 7-10 TERMINAL ADDITION**

Gates 7-10 Enlarged Restroom Plans & Interior Flavations

	Lievations
Project Number:	Division :
#140743	Architecture
Date:	

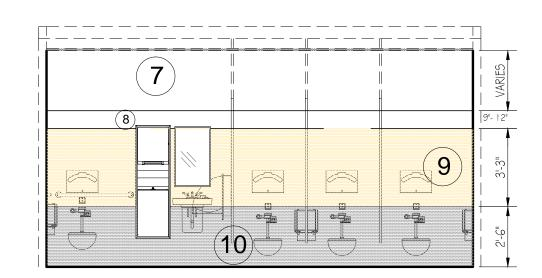
JUNE 25[™], 2015

INT4.00

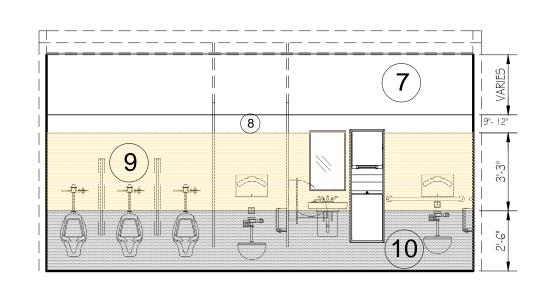
Demolition Standard Notes

- 1. The demo and new work for this project is to be phased. Refer to the Architectural drawings for the project phasing and additional notes and requirements regarding demolition.
- All structural work requiring demolition shall be coordinated with the Structural Engineer/Threshold Inspector prior to beginning any demolition.
- All building systems work requiring demolition shall be coordinated with the Airport Operations and the Airport Engineer prior to beginning any demolition.
- 4. All new work is to be completed and inspected by the local Authority Having Jurisdiction (AHJ) with-in each phase prior to being turned over to the Airport for public occupancy.

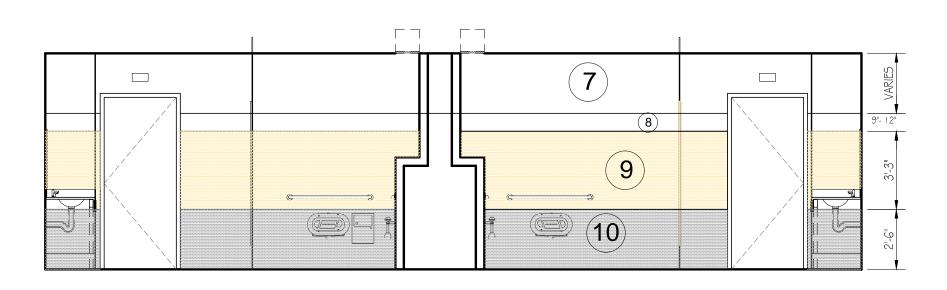








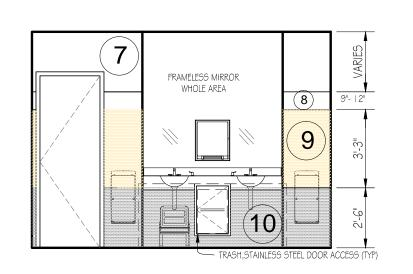
SECOND FLOOR EAST
MENS RESTROOM ELEVATION



4 SCALE: 1/4" = 1'-0"

SECOND FLOOR EAST MENS/WOMENS RESTROOM ELEVATION

SCALE: 1/4" = 1'-0"



SECOND FLOOR EAST
TYPICAL SINK WALL RESTROOM ELEVATION

SCALE: 1/4" = 1'-0"

RESTROOM FINISHES LEGEND

FLOOR TILE

ALL RESTROOM FLO

ALL RESTROOM FLOORS = 18" X 18" CROSSVILLE- "AMERICANA " GOLD RUSH TO MATCH EXISTING.

INCLINE LINES TO DRAINS - TILES WILL BE CUT ALONG THESE LINES.


GROU1

ALL TILE SHALL RECEIVE: CUSTOM BUILDING PRODUCTS- PRISM SURE COLOR GROUT COLOR:

WALL FINISH

- T7 CROSSVILLE, LAMINAM- COLLECTION AVORIO LUCIDATOI L0016 5.6 POLISHED 1MX3M INSTALL HORIZONTALLY
- MATCH EXISTING GLASS TILE BANDS IN GATES 2-6:
 T8-A TOP ROW = 1 LISTELLO GLASS BAND, CROSSVILLE, WATER CRYSTAL LISTELLO 7/8" X 8" EBB TIDE, SEASPRAY (OLIVE) IRRIDESCENT#060 OR EQUAL.
 T8-B BTM ROWS = CROSSVILLE, WATERCRYSTAL MOSAICS 1"X1" SUNSPRAY (BROWN) #W6020 101.013 OR EQUAL.
- CROSSVILLE, LAMINAM 1MX3M INSTALL HORIZONTALLY NATURALI TRAVERTINO ROMANO LUCIDATO 5.6 POLISHED W/HYDROTEC
- CROSSVILLE, LAMINAM 1MX3M PANEL INSTALL HORIZONTALLY "KAURI" -BEIGE-L4451 W/ HYDROTECT PRESTINE FINISH
- WOMENS: HANDMADE MOSAIC TILE BY "E.TERRY LEONARD- 941-993-8575, (MOSAICS NOT IN REGULAR TILE CONTRACT, REFER TO MOSAICS ALLOWANCE) " TO "MATCH EXISTING" SEE DRAWINGS FOR DESIGNS





- WOMEN'S RESTROOM MOSAIC WALL FEATURE BY MOSAIC TILEIST
- T15 MEN'S RESTROOM MOSAIC WALL FEATURE BY MOSAIC TILEIST
- T16 HOLD ROOM (100) MOSAIC TILE FEATURE WALLS BY MOSAIC TILEIST

PAINT:

SHERWIN WILLIAMS "SUPER PAINT" - 200 LINE", MATCH BENJAMIN MOORE (BM) COLORS IN SHERWIN

WILLIAMS BRAND PAINT:
P-1 LATEX ENAMEL-METAL PAINT- ALL HOLLOW METAL DOORS-INTERIOR= BM #1038 EVERLASTING- SATIN

FINISH

P-2 LATEX ENAMEL-METAL PAINT-ALL HOLLOW METAL DOOR CASINGS(INTERIOR)= BM #1044 LIGHTHOUSE LANDING- SATIN FINISH

P-3 LATEX ACRYLIC – SCRUBBABLE BM# 1038-EVERLASTING- SATIN FINISH-SHERWIN WILLIAMS PRO_MAR 200

P-4 LATEX ACRYLIC, SHERWIN WILLIAMS COLOR: SW#7008-ALABASTER- ANY PAINT NEEDED IN CEILING AREAS, AND BULKHEADS LEADING TO CLG.S

P-5 LATEX ENAMEL, SCRUBBABLE, SATIN FINISH, BM# 1044 LIGHTOUSE LANDING- AS NEEDED ON ANY WOOD TRIM REQUIRING PAINT FINISH.

NOTES:

- 1.0 ALL RESTROOM PARTITIONS & URINAL SCREENS: CORIAN BURLED BEACH
- 2.0 ALL RESTROOM MONOLITHIC SINK INTEGRAL BOWLS VANITY, SPLASH & SIDESPLASH: CORIAN "CILANTRO"
- 3.0 MIRRORS @ LARGE VANITIES (MORE THAN 1 SINK BOWL: CORNER TO CORNER UP TO CLG, NO MOLDING@SEAMS, SS J-MOLD @ BOTTOM CUT TO RECEIVE PAPER TOWEL DISPENSER.

GENERAL NOTE:

REFER TO ARCHITECTURAL DRAWINGS FOR PHASING.

THE GC SHALL BE RESPONSIBLE FOR THE APPROPRIATE SUBSTRATE FOR MOSAIC TILE MURALS AND MOSAIC LISTELLO BANDS. GC TO COORDINATE WITH MOSAIC TILEIST AND OWNER. GC TO COORDINATE WITH OWNER AND OWNER'S AGENTS ON ALL ALLOWANCE ITEMS.



TAMPA BAY THE EASY WAY

ST. PETE - CLEARWATER INTERNATIONAL AIRPORT

Michael Baker

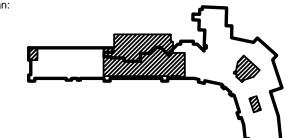
INTERNATIONAL

MICHAEL BAKER INTERNATIONAL,INC 5020 WEST LINEBAUGH AVE., SUITE 240 TAMPA, FL 33624

PHONE 813-889-3892 • FAX 813-889-3893 FLORIDA LICENSE # AA 00003054







ISSUED FOR BIDDING ONLY

REVISIONS			
lo.	Description	Date	Ву
esigned by:	Drawn by:	Checked by	:
roject Name:			

TERMINAL AREA IMPROVEMENTS
PHASE III
GATES 7-10 TERMINAL ADDITION

2nd Floor Enlarged
East Restroom Plans &
Int. Elevations

#140743 Architecture

Date:

JUNE 25TH, 2015

INT4.01

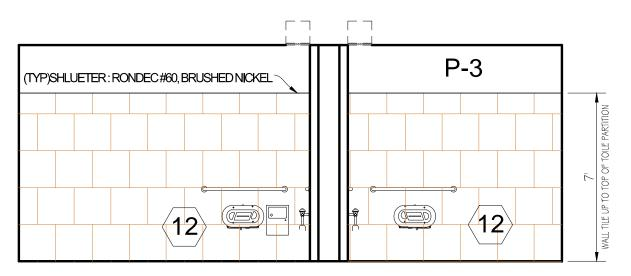
3

•

Demolition Standard Notes 1. The demo and new work for this project is to be phased. Refer to the Architectural drawings for the project phasing and additional notes and requirements regarding demolition. 2. All structural work requiring demolition shall be coordinated with the Structural Engineer/Threshold Inspector prior to

WOMEN'S MEN'S 211 ID WALL 212 CORRIDOR

SECOND FLOOR NEW WORK PLAN ENLARGED WEST RESTROOM



beginning any demolition.

occupancy.

3. All building systems work requiring

prior to beginning any demolition.

4. All new work is to be completed and inspected by the local Authority Having

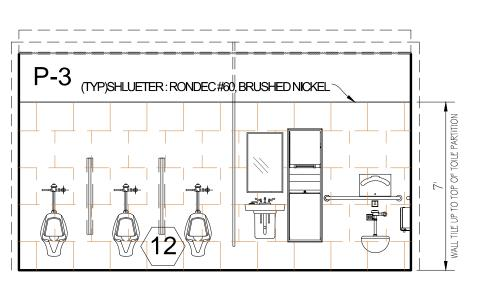
demolition shall be coordinated with the

Airport Operations and the Airport Engineer

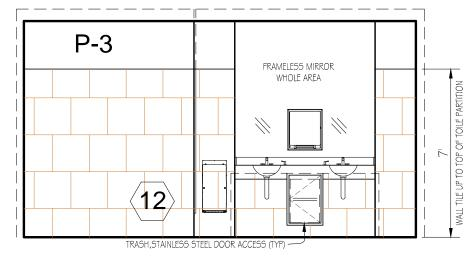
Jurisdiction (AHJ) with-in each phase prior to

being turned over to the Airport for public

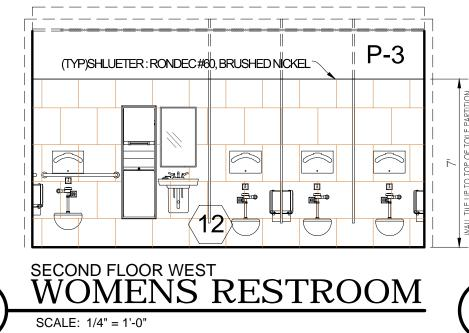




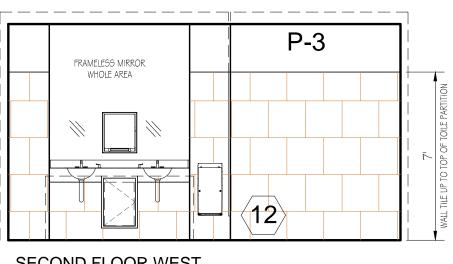










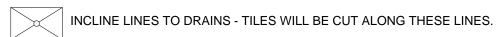




RESTROOM FINISHES LEGEND

FLOOR TILE

ALL RESTROOM FLOORS = 18" X 18" CROSSVILLE- "AMERICANA" GOLD RUSH TO MATCH EXISTING.



ALL TILE SHALL RECEIVE: CUSTOM BUILDING PRODUCTS- PRISM SURE COLOR GROUT COLOR #09 "NATURAL GRAY".

WALL FINISH

- CROSSVILLE, LAMINAM- COLLECTION AVORIO LUCIDATOI L0016 5.6 POLISHED 1MX3M INSTALL HORIZONTALLY
- MATCH EXISTING GLASS TILE BANDS IN GATES 2-6: T8-A TOP ROW = 1 LISTELLO GLASS BAND, CROSSVILLE, WATER CRYSTAL LISTELLO 7/8" X 8" EBB TIDE, SEASPRAY (OLIVE) IRRIDESCENT#060 OR EQUAL. T8-B BTM ROWS = CROSSVILLE, WATERCRYSTAL MOSAICS 1"X1" SUNSPRAY (BROWN) #W6020 101.013 OR EQUAL.
- CROSSVILLE, LAMINAM 1MX3M INSTALL HORIZONTALLY NATURALI TRAVERTINO ROMANO LUCIDATO 5.6 - POLISHED W/HYDROTEC
- CROSSVILLE, LAMINAM 1MX3M PANEL INSTALL HORIZONTALLY "KAURI" -BEIGE-L4451 W/ HYDROTECT PRESTINE FINISH
- WOMENS: HANDMADE MOSAIC TILE BY "E.TERRY LEONARD- 941-993-8575, (MOSAICS NOT IN REGULAR TILE CONTRACT, REFER TO MOSAICS ALLOWANCE) " TO "MATCH EXISTING" SEE DRAWINGS FOR DESIGNS





- WOMEN'S RESTROOM MOSAIC WALL FEATURE BY MOSAIC TILEIST
- MEN'S RESTROOM MOSAIC WALL FEATURE BY MOSAIC TILEIST
- HOLD ROOM (100) MOSAIC TILE FEATURE WALLS BY MOSAIC TILEIST REF. DETAILS SHEET 4.04

PAINT:

SHERWIN WILLIAMS "SUPER PAINT" - 200 LINE", MATCH BENJAMIN MOORE (BM) COLORS IN SHERWIN

WILLIAMS BRAND PAINT:

P-1 LATEX ENAMEL-METAL PAINT- ALL HOLLOW METAL DOORS-INTERIOR= BM #1038 EVERLASTING- SATIN

P-2 LATEX ENAMEL-METAL PAINT-ALL HOLLOW METAL DOOR CASINGS(INTERIOR)= BM #1044 LIGHTHOUSE

LANDING- SATIN FINISH

P-3 LATEX ACRYLIC - SCRUBBABLE BM# 1038-EVERLASTING- SATIN FINISH-SHERWIN WILLIAMS PRO MAR 200 ES(EGGSHELL)

P-4 LATEX ACRYLIC, SHERWIN WILLIAMS COLOR: SW#7008-ALABASTER- ANY PAINT NEEDED IN CEILING AREAS, AND BULKHEADS LEADING TO CLG.S

P-5 LATEX ENAMEL, SCRUBBABLE, SATIN FINISH, BM# 1044 LIGHTOUSE LANDING- AS NEEDED ON ANY WOOD TRIM REQUIRING PAINT FINISH.

NOTES:

- 1.0 ALL RESTROOM PARTITIONS & URINAL SCREENS: CORIAN BURLED BEACH
- 2.0 ALL RESTROOM MONOLITHIC SINK INTEGRAL BOWLS VANITY, SPLASH & SIDESPLASH: CORIAN "CILANTRO"
- 3.0 MIRRORS @ LARGE VANITIES (MORE THAN 1 SINK BOWL: CORNER TO CORNER UP TO CLG, NO MOLDING@SEAMS, SS J-MOLD @ BOTTOM CUT TO RECEIVE PAPER TOWEL DISPENSER.

GENERAL NOTE:

REFER TO ARCHITECTURAL DRAWINGS FOR PHASING.

THE GC SHALL BE RESPONSIBLE FOR THE APPROPRIATE SUBSTRATE FOR MOSAIC TILE MURALS AND MOSAIC LISTELLO BANDS. GC TO COORDINATE WITH MOSAIC TILEIST AND OWNER. GC TO COORDINATE WITH OWNER AND OWNER'S AGENTS ON ALL ALLOWANCE ITEMS.

- SEATING: REFER TO SEATING ALLOWANCE
- CARPET: REFER TO CARPET ALLOWANCE
- MOSAIC GRAPHIC TILE : REFER TO MOSAIC ALLOWANCE
- ALL SILLS TO RECEIVE T-5 UNLESS OTHERWISE NOTED
- ST.ST.CORNER GUARDS (CG): INSTALL AT ALL OUTSIDE CORNERS

WHETHER SHOWN OR NOT). CORNER GUARDS ARE FULL HT. EXCEPT AT WAINSCOT; AT WAINSCOT ALIGN CG WITH TOP OF WAINSCOT (WS) APPROX.. 39" HIGH ONLY.



TAMPA BAY THE EASY WAY

ST. PETE - CLEARWATER INTERNATIONAL AIRPORT

Michael Baker

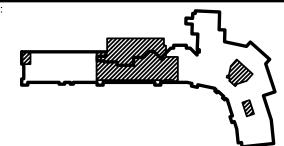
INTERNATIONAL MICHAEL BAKER INTERNATIONAL, INC

> 5020 WEST LINEBAUGH AVE., SUITE 240 TAMPA, FL 33624

PHONE 813-889-3892 • FAX 813-889-3893 FLORIDA LICENSE # AA 00003054







ISSUED FOR BIDDING ONLY


REVISIONS				
No.	De	escription	Date	Ву
Designed by:		Drawn by:	Checked by:	
Project Name:				

TERMINAL AREA IMPROVEMENTS PHASE III **GATES 7-10 TERMINAL ADDITION**

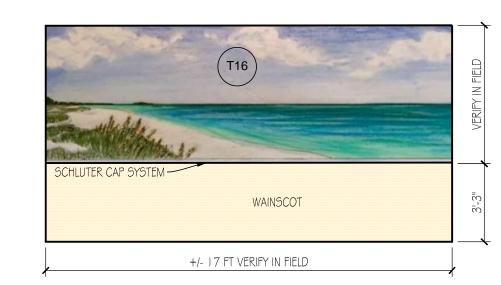
2nd Floor Enlarged **West Restroom Plans &** Int. Elevations

Architecture #140743 JUNE 25[™], 2015

INT4.02



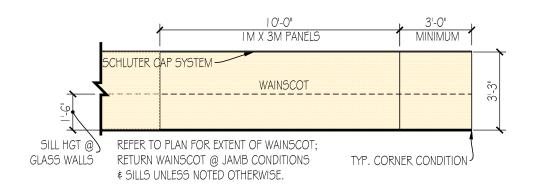
Demolition Standard Notes 1. The demo and new work for this project is to be phased. Refer to the Architectural drawings for the project phasing and additional notes and requirements regarding demolition. 2. All structural work requiring demolition shall be coordinated with the Structural Engineer/Threshold Inspector prior to beginning any demolition. 3. All building systems work requiring demolition shall be coordinated with the Airport Operations and the Airport Engineer prior to beginning any demolition. 4. All new work is to be completed and inspected by the local Authority Having Jurisdiction (AHJ) with-in each phase prior to being turned over to the Airport for public occupancy.



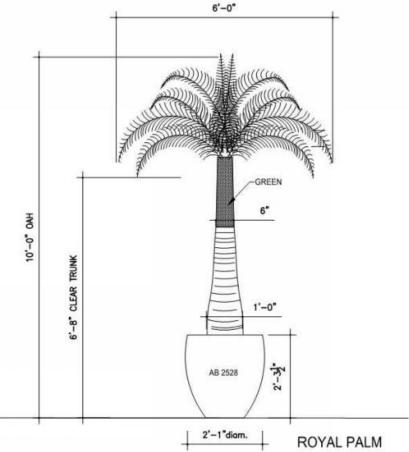
ROOM (100) EAST MOSAIC INSERT SCALE: 1/4" = 1'-0" NOTE: REFER TO MOSAICS ALLOWANCE



ROOM (100) WEST MOSAIC INSERT SCALE: 1/4" = 1'-0" NOTE: REFER TO MOSAICS ALLOWANCE



PALMS:



10" 6" TALL PRESERVED ROYAL PALM TREES WITH PRESERVED FOLIAGE- FIRE TESTING: AS DETERMINED BY TESTING BY AN INDEPENDENT LABORATORY ACCORDING TO THE STANDARDS OF THE FOLLOWING TESTS: CALIFORNIA TITLE 19, ASTM E-84,NFPA 701; PALMS ARE INHERENTLY FIRE RESISTANT. NATURAL PALM FRONDS: HARVESTED AND PRESERVED WHILE

FRESH; PRESERVATION SOLUTION TO BE NON-HAZARDOUS AND NON-TOXIC; LEAVES AFTER PRESERVATION ARE INHERENTLY FIRE RETARDANT (NO TOPICAL TREATMENT REQUIRED);CLEAN WITH GENTLE BRUSHING, WIPING OR BLOWING WITH AIR.

PALM TRUNKS: TRUNK IS HAND-CRAFTED OUT OF HIGH STRENGTH POLYURETHANE WITH INTEGRAL FIRE RETARDANT.

CUSTOM HAND-PAINTING FOR EACH TRUNK TO REPLICATE LIVE

PALM CONTAINERS: A. AB-2528 NATURAL ABACA CONTAINER. NATURAL ABACA CONTAINERS ARE MADE BY PRESSING NATURAL BARK FROM THE RAPIDLY RENEWABLE ABACA TREE ONTO A DURABLE SYNTHETIC SHELL; THE ABACA BARK IS PROTECTED WITH MANY LAYERS OF A CLEAR RESIN AND THEN POLISHED TO ACHIEVE A HIGH SHEEN.CAN BE CLEANED WITH GENTLE CLEANERS. DIMENSIONS: OUTSIDE TOP DIAMETER – 25", OUTSIDE WIDE POINT – 28.3", OUTSIDE BASE – 15.1", INSIDE HEIGHT – 28", INSIDE TOP

DIAMETER – 21.5" REFER TO PLANS ITEM 10 FOR DIMENSIONS AND REQUIRED CLEARANCES OF TREES.

INTERNATIONAL TREESCAPES,LLC, 800-527-8884, JUAN ASCENCIO.

ROOM #100 PALM DETAIL SCALE: 3/8" = 1'-0" NOTE: REFER TO PRESERVED TREE ALLOWANCE

RESTROOM FINISHES LEGEND

FLOOR TILE

ALL RESTROOM FLOORS = 18" X 18" CROSSVILLE- "AMERICANA" GOLD RUSH TO MATCH EXISTING.

INCLINE LINES TO DRAINS - TILES WILL BE CUT ALONG THESE LINES.

ALL TILE SHALL RECEIVE: CUSTOM BUILDING PRODUCTS- PRISM SURE COLOR GROUT COLOR #09 "NATURAL GRAY".

WALL FINISH

- CROSSVILLE, LAMINAM- COLLECTION AVORIO LUCIDATOI L0016 5.6 POLISHED 1MX3M INSTALL HORIZONTALLY
- MATCH EXISTING GLASS TILE BANDS IN GATES 2-6: T8-A TOP ROW = 1 LISTELLO GLASS BAND, CROSSVILLE, WATER CRYSTAL LISTELLO 7/8" X 8" EBB TIDE, SEASPRAY (OLIVE) IRRIDESCENT#060 OR EQUAL. T8-B BTM ROWS = CROSSVILLE, WATERCRYSTAL MOSAICS 1"X1" SUNSPRAY (BROWN) #W6020
- CROSSVILLE, LAMINAM 1MX3M INSTALL HORIZONTALLY NATURALI TRAVERTINO ROMANO LUCIDATO 5.6 - POLISHED W/HYDROTEC
- CROSSVILLE, LAMINAM 1MX3M PANEL INSTALL HORIZONTALLY "KAURI" -BEIGE-L4451 W/ HYDROTECT PRESTINE FINISH
- WOMENS: HANDMADE MOSAIC TILE BY "E.TERRY LEONARD- 941-993-8575, (MOSAICS NOT IN REGULAR TILE CONTRACT, REFER TO MOSAICS ALLOWANCE) " TO "MATCH EXISTING" SEE DRAWINGS FOR DESIGNS



MENS: HANDMADE MOSAIC TILE BY "E.TERRY LEONARD- 941-993-8575, (MOSAICS NOT IN REGULAR TILE CONTRACT, REFER TO MOSAICS ALLOWANCE) " TO "MATCH EXISTING" SEE DRAWINGS FOR DESIGNS



- WOMEN'S RESTROOM MOSAIC WALL FEATURE BY MOSAIC TILEIST
- MEN'S RESTROOM MOSAIC WALL FEATURE BY MOSAIC TILEIST
- HOLD ROOM (100) MOSAIC TILE FEATURE WALLS BY MOSAIC TILEIST REF. DETAILS SHEET 4.04

PAINT:

SHERWIN WILLIAMS "SUPER PAINT" - 200 LINE", MATCH BENJAMIN MOORE (BM) COLORS IN SHERWIN WILLIAMS BRAND PAINT:

P-1 LATEX ENAMEL-METAL PAINT- ALL HOLLOW METAL DOORS-INTERIOR= BM #1038 EVERLASTING- SATIN

P-2 LATEX ENAMEL-METAL PAINT-ALL HOLLOW METAL DOOR CASINGS(INTERIOR)= BM #1044 LIGHTHOUSE LANDING- SATIN FINISH

P-3 LATEX ACRYLIC – SCRUBBABLE BM# 1038-EVERLASTING- SATIN FINISH-SHERWIN WILLIAMS PRO_MAR 200

P-4 LATEX ACRYLIC, SHERWIN WILLIAMS COLOR: SW#7008-ALABASTER- ANY PAINT NEEDED IN CEILING AREAS, AND BULKHEADS LEADING TO CLG.S

P-5 LATEX ENAMEL, SCRUBBABLE, SATIN FINISH, BM# 1044 LIGHTOUSE LANDING- AS NEEDED ON ANY WOOD TRIM REQUIRING PAINT FINISH.

NOTES:

- 1.0 ALL RESTROOM PARTITIONS & URINAL SCREENS: CORIAN BURLED BEACH
- 2.0 ALL RESTROOM MONOLITHIC SINK INTEGRAL BOWLS VANITY, SPLASH & SIDESPLASH: CORIAN "CILANTRO"
- 3.0 MIRRORS @ LARGE VANITIES (MORE THAN 1 SINK BOWL: CORNER TO CORNER UP TO CLG, NO MOLDING @ SEAMS, SS J-MOLD @ BOTTOM CUT TO RECEIVE PAPER TOWEL DISPENSER.

GENERAL NOTE:

REFER TO ARCHITECTURAL DRAWINGS FOR PHASING.

THE GC SHALL BE RESPONSIBLE FOR THE APPROPRIATE SUBSTRATE FOR MOSAIC TILE MURALS AND MOSAIC LISTELLO BANDS. GC TO COORDINATE WITH MOSAIC TILEIST AND OWNER. GC TO COORDINATE WITH OWNER AND OWNER'S AGENTS ON ALL ALLOWANCE ITEMS.

- SEATING: REFER TO SEATING ALLOWANCE
- CARPET: REFER TO CARPET ALLOWANCE
- MOSAIC GRAPHIC TILE : REFER TO MOSAIC ALLOWANCE
- ALL SILLS TO RECEIVE T-5 UNLESS OTHERWISE NOTED
- ST.ST.CORNER GUARDS (CG): INSTALL AT ALL OUTSIDE CORNERS

WHETHER SHOWN OR NOT). CORNER GUARDS ARE FULL HT. EXCEPT AT WAINSCOT; AT WAINSCOT ALIGN CG WITH TOP OF WAINSCOT (WS) APPROX.. 39" HIGH ONLY.



ST. PETE - CLEARWATER INTERNATIONAL AIRPORT

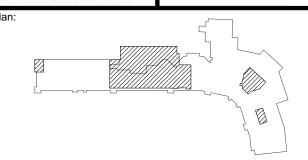
Michael Baker

INTERNATIONAL MICHAEL BAKER INTERNATIONAL, INC 5020 WEST LINEBAUGH AVE., SUITE 240

TAMPA, FL 33624 PHONE 813-889-3892 • FAX 813-889-3893 FLORIDA LICENSE # AA 00003054







ISSUED FOR BIDDING ONLY

REVISIONS			
No.	Description	Date	Е
Designed by:	Drawn by:	Checked by:	
Project Name:			

TERMINAL AREA IMPROVEMENTS PHASE III **GATES 7-10 TERMINAL ADDITION**

rawing Name:

G7-10 DETAILS

Project Number:	Division :	
#140743	Architecture	
Date:		
JUNE 25 [™] , 2015		